


Powerware® 9355 UPS

Product Focus

10-30 kVA



Product Introduction





Product Snapshot

Technology: Three-phase double-conversion online UPS

Power Rating: 10 kVA, 15 kVA, 20 kVA and 30 kVA at 0.9

power factor

Input Voltage: 208V/120V or 220V/127V

Output Voltage: 208V/120V or 220V/127V

> 480:120V/208V or 600:120/208 with input isolation transformer (at 60 Hz only)

Frequency: 50/60 Hz auto-sensing Dimensions: Two-high configuration:

10-15 kVA: 32.2" H x 12" W x 32.5" D

Three-high configuration:

10-15 kVA: 47.8" H x 12" W x 32.5" D

Tower configuration

20-30 kVA: 66" H x 20" W x 34" D

Configuration: Small-footprint tower, black

Battery Backup: Up to 22 minutes typical, extendable up

to three hours (See battery backup charts)

Responding to the challenge of providing effective power protection for ever-expanding loads in shrinking spaces, the Powerware 9355 three-phase Uninterruptible Power System (UPS) delivers enhanced power protection in half the footprint of previousgeneration systems. The Powerware 9355 UPS provides 10 kVA to 30 kVA of power protection in a sleek tower configuration that includes internal batteries. This innovative design delivers one of the industry's best combination of high efficiency, low input current distortion and high power factor. The result is maximal economy, adaptability and power performance.

With advances being made in miniaturization and processing power and more equipment being served by dual-cord power supplies, the challenge of protecting that power, and doing so in a limited space, grows ever greater.

Fortunately, advances in technology have also meant that more power protection per square foot can now be provided. The Powerware 9355 UPS delivers premium levels of efficiency, reliability and flexibility, all in a sleek tower half the size of most other units on the market today.

These double-conversion, online UPSs resolve all nine common utility power problems and supply clean, continuous power to all connected equipment. Even when presented with the most severe power problems, power output remains stable. And if the utility power goes out altogether, there is no delay transferring to backup power.

These capabilities make the Powerware 9355 UPS ideal for protecting essential data center, communications and electrical engineering infrastructures in corporate, telecom, healthcare, banking, public sector and industrial networks.

Features of the Powerware 9355 UPS

- A true online, double-conversion topology protects connected equipment from all nine of the most common power problems
- Delivers maximum power density in a compact tower design: 10 and 15 kVA are only 12" wide and 33" deep, including batteries; 20 and 30 kVA are only 20" wide and 34" deep, including batteries
- Provides more real power in less space (5,500 watts per square foot) with a 0.9 output power factor - protecting more equipment for every utility dollar and leaving more room for expansion of the data center
- · Patented Powerware Hot Sync® paralleling of multiple UPS modules delivers extra capacity or redundancy
- Customizable output distribution provides user-specified power outlets along with terminals for connecting hard-wired equipment
- Microprocessor-controlled Advanced Battery Management® (ABM) technology significantly increases battery life
- Provides a 0.99 input power factor and generator-friendly <5% total harmonic distortion using an active IGBT rectifier to control the input power factor
- Ensures data and system integrity with complete power management software for remote monitoring, management and shutdown
- An Eaton Electrical factory limited warranty, technical support and optional service plans provide investment protection and peace of mind

Premium power protection is now easier than ever.

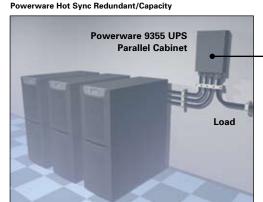
With raised-floor real estate at a premium, you'll appreciate that the Powerware 9355 UPS requires only three to six square feet of floor space, including internal batteries. Such a small footprint gives you more location options and more space available for future expansion.

Equipment installation is inexpensive and easy – essentially plugand-play. You can order the 10 and 15 kVA UPS models with your choice of more than 19 types of output receptacles. To rearrange or add data center equipment, you simply unplug from the old receptacle and plug into a new one – no need for an electrician to run new conduit and wiring.

Scalable architecture meets current and future load requirements.


Powerware 9355 UPSs come in 10, 15, 20 and 30 kVA models, so you can choose the configuration that most closely meets your own capacity requirements and price point. And you can scale from there. Using our signature Powerware Hot Sync paralleling technology, up to four Powerware 9355 UPS modules can be paralleled for extra capacity or redundancy. A 15 kVA UPS, for example, can grow to support loads of up to 45 kVA. Likewise, a 30 kVA UPS can grow to support loads of up to 90 kVA, with

redundancy. There's no dependence on communications wiring among these modules, enhancing reliability and simplifying installation. This paralleling capability is far more easily achieved than is the case with most competitors' products.



Powerware 9355 Parallel Cabinet/ Maintenance Bypass

Inside view of



Battery innovations optimize battery performance and service life.

Standard internal batteries provide power until auxiliary power takes over or systems are gracefully shut down. Battery runtime can be extended to hours by adding matching Extended Battery Modules (EBM).

POW	ERWA	RWARE 10-15 KVA UPS BACKUP TIMES (IN MINUTES)								
VA	Watt	UPS + Internal 32 Battery	(1) EBM 64	(2) EBM 64	(3) EBM 64	(4) EBM 64	UPS + Internal 64 Battery	(1) EBM 96	(2) EBM 96	(3) EBM 96
15000	13500	4.6	23.0	43.0	65.1	88.6	13.3	43.0	76.7	113
14500	13050	4.9	24.1	45.2	68.3	93.0	14.1	45.2	80.5	119
14000	12600	5.2	25.2	47.3	71.5	97.4	14.9	47.3	84.2	125
13500	12150	5.5	26.4	49.4	74.7	102	15.8	49.4	88.1	130
13000	11700	5.8	27.6	51.6	78.1	106	16.7	51.6	92.0	136
12500	11250	6.1	28.8	54.0	81.6	111	17.6	54.0	96.2	142
12000	10800	6.5	30.2	56.5	85.5	116	18.6	56.5	101	149
11500	10350	6.9	31.6	59.3	89.7	122	19.2	59.3	106	156
11000	9900	7.3	33.3	62.4	94.4	129	20.2	62.4	111	164
10500	9450	7.8	35.1	65.9	99.6	136	21.4	65.9	117	174
10000	9000	8.4	37.2	69.8	106	144	22.6	69.8	124	184
9500	8550	9.1	39.6	74.2	112	153	24.1	74.2	132	196
9000	8100	9.9	42.3	79.4	120	163	25.7	79.4	141	209
8500	7650	10.8	45.5	85.2	129	175	27.6	85.2	152	225
8000	7200	11.9	49.1	91.9	139	189	29.8	91.9	164	242
7500	6750	13.1	53.2	99.7	151	205	32.3	99.7	178	263
7000	6300	14.6	58.0	109	164	224	35.2	109	194	286
6500	5850	16.3	63.5	119	180	245	38.6	119	212	314
6000	5400	18.4	70.0	131	198	270	42.5	131	234	346
5500	4950	20.1	77.6	145	220	300	47.2	145	259	383
5000	4500	22.4	86.6	162	245	334	52.6	162	289	428
4500	4050	25.2	97.4	182	276	376	59.2	182	325	-
4000	3600	28.6	110	207	313	426	67.1	207	369	-
3500	3150	32.8	127	238	359	-	77.0	238	423	-
3000	2700	38.3	148	277	418	-	89.7	277	-	-
2500	2250	45.6	176	329	-	-	107	329	-	-

POWERWARE 20 & 30 kVA UPS BACKUP TIMES (IN MINUTES)

UPS

VA	Watt	+ Internal 1 Battery	Battery Plus EBC - 36	1 Battery Plus EBC - 72	1 Battery Plus Qty 2 EBC-72
30000	27000	11	31	56	89
29000	26100	11	33	58	90
28000	25200	12	35	60	93
27000	24300	12	38	62	95
26000	23400	13	40	65	98
25000	22500	14	43	68	101
24000	21600	14	46	71	103
23000	20700	15	48	74	106
22000	19800	16	51	76	109
21000	18900	17	53	79	111
20000	18000	18	56	82	114
19000	17100	19	58	85	117
18000	16200	20	62	88	120
17000	15300	22	66	92	130
16000	14400	24	71	96	142
15000	13500	26	75	101	154
14000	12600	28	79	105	166
13000	11700	31	84	110	178
12000	10800	35	88	114	201
11000	9900	38	94	119	256
10000	9000	42	101	134	251
7500	6750	58	117	188	347
5000	4500	90	188	294	543

Note: Backup times are approximate and may vary with equipment, configuration, battery age, temperature, etc.







9355 20/30 EBC

Powerware 9355 EBM

The Powerware 9355 UPS uses sophisticated technologies that maximize the health and service life of batteries:

- · ABM technology uses a unique three-stage charging technique that significantly extends battery service life and optimizes recharge time (compared to traditional trickle charging).
- · Temperature-compensated charging monitors battery temperature and adjusts the charge rate accordingly, which properly charges the battery and greatly extends battery life.
- · An integrated battery management system tests and monitors battery health and remaining lifetime, providing notification to guide preventive maintenance.

Unlike heavy, old-style batteries, Eaton's batteries are easily fieldreplaceable. One person, working alone, can replace a battery without disrupting data center operations or power to protected equipment.

Advanced design delivers unequaled power performance.

Lower costs, lower temperatures. High efficiency (greater than 90 percent across all load ranges) reduces utility costs, extends battery runtimes and produces cooler operating conditions.

After 15 years of in-service experience, Eaton has real-world proof that ABM technology can significantly increase battery service life

Generator-friendly design. Total input harmonic distortion (THD) remains below five percent (5%) without compromising overall efficiency. The result is maximum transfer of power between source and protected load and exceptional compatibility with auxiliary generators.

10-20% more real power. On the output side, a high (0.9) power factor enables the Powerware 9355 UPS to provide more real power to modern IT equipment that may have a wide range of leading and lagging power factors. And, with a 0.99 input power factor, these UPSs avoid the input power disturbances energy converters tend to cause.

Protect your investment

Rest easy knowing your UPS is always on the job.

While it protects your critical systems, the Powerware 9355 UPS itself is protected in several ways:

Self-diagnosis. The 9355 UPS constantly monitors its own operation - such as voltage, temperature and function of internal elements – and sends alarms or takes action if it detects a potential problem. You'll know your UPS is always performing up to specifications to protect your equipment.

Self-correction. If it senses an issue - planned or unplanned - the 9355 UPS instantly transfers the power path to a bypass source with zero interruption to power. When the alarm condition passes, the UPS automatically reverts from bypass to normal power.

Remote monitoring. You can choose to have Eaton specialists securely monitor your Powerware 9355 UPSs around the clock with included eNotify service or opt to monitor your own UPSs over your LAN or the Internet. Either way, you'll always be informed of conditions in your power protection infrastructure.

Redundancy. Using Powerware Hot Sync technology, you can configure your 9355 UPS for up to N+3 redundancy. Any module can serve as backup for any other, with no interruption or downtime. For instance, you could perform full maintenance on any UPS without having to remove any loads from conditioned power.

Most other paralleling systems on the market use a top-down configuration - and so if the master fails, the subsidiary units fail. With Eaton's patented approach, each UPS module is independent yet synchronized with the others. There is no single point of failure.

Get central control and visibility of your UPS systems.

The Powerware 9355 UPS is shipped with a CD that includes Powerware LanSafe™ power management software and a 30-day trial version of Powerware PowerVision® UPS performance analysis and monitoring software. Using an intuitive, graphical interface and Simple Network



Powerware Software Suite

Management Protocol (SNMP), administrators can:

- Securely monitor UPS and battery performance over your existing Ethernet network and the Internet
- Establish prioritized shutdown of network devices and client/server applications
- · Test all networked UPS systems from one node
- · Analyze trends and network conditions
- · Stay informed of potential power problems by pager and e-mail

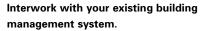
Enjoy maximum flexibility with connectivity options.

The standard unit is equipped with an RS-232 serial port to communicate with power management software. You can customize your

Powerware 9355 UPS by adding one or two interface cards for other applications:

Monitor the UPS from anywhere.

Connect your Powerware 9355 UPS to your Ethernet network and the Internet for secure monitoring and management using a standard Web browser or SNMP.



A Modbus® Card enables real-time monitoring of UPS systems through a building management system or industrial automation system.

Gather information from relay contact devices.

The package provides a dry-contact interface between the 9355 UPS and any relay-connected device, including the IBM® e-server® iSeries and a variety of industrial applications.

Independently manage diverse servers.

A Multi-Server card enables up to six serially connected devices of mixed operating systems to be independently managed and controlled by a single UPS.

Monitor environmental conditions. An optional Environmental Monitoring Probe remotely monitors temperature, humidity and two user-supplied contacts/sensors, such as smoke and intrusion detection.



ConnectUPS™ Web/SNMP Card



Modbus Card



Relay Interface Card



Multi-Server Card



Environmental Monitoring Probe

Gain peace of mind with industry-leading warranty and service plans.

We're so confident in the performance and reliability of the Powerware 9355 UPS and its battery system that we back them up with extensive warranty and service plans. Gain the peace of mind that comes with factory warranty coverage (parts and labor, UPS and batteries) and rapid response from certified support engineers:

- 1-year Service Protection Plan
- 7 x 24 emergency response
- Onsite startup support (8 hours/day, 5 days/week)
- · 2-year battery warranty
- · 1-year eNotify remote monitoring service

Beyond the warranty period, service plans are available to match any need – from basic UPS and/or battery support to all-inclusive packages with unique features, such as advanced remote monitoring with trending, customized capacity planning reports and power protection audits. Add your choice of guaranteed response times, and you can tailor just the right support package for your needs.

From Eaton—a global leader in power quality solutions.

Backed by 40 years of R&D excellence, the Powerware 9355 UPS delivers confidence – confidence that your organization's critical electronics are protected by the most reliable, efficient and full-featured systems available and that Eaton will be there with you for the long term with premium warranty coverage and expert technical support.

Eaton is a global leader in power quality and management solutions – the #1 manufacturer of UPSs above 5000 VA (Frost & Sullivan; World UPS Markets, 2004). Eaton's Power Quality Solutions Operation is headquartered in Raleigh, North Carolina, U.S.

For more information on the Powerware 9355 UPS:

www.powerware.com 1-800-356-5794

Powerware 9355 at-a-glance

MODEL SELECTION TABLE - POWERWARE 9355 UPS (10-15 kVA)

Order Number¹	Description	Power Rating ² (kVA/kW)	Input & Output Voltages	Battery Backup⁵	Dimensions H x W x D (in)	Unit Weight³(lb)
KA1011100000010	PW9355 with 32-Battery (2-high)	10/9	208/208	8	32.2 x 12.8 x 33.5	373
KA1012100000010	PW9355 with 64-Battery (3-high)	10/9	208/208	22	47.8 x 12.8 x 33.5	609
KA1011200000010	PW9355 with 32-Battery (2-high)	10/9	220/220 ²	8	32.2 x 12.8 x 33.5	373
KA1012200000010	PW9355 with 64-Battery (3-high)	10/9	220/220 ²	22	47.8 x 12.8 x 33.5	609
KA1013400000010	PW9355 with 32-Battery with Transformer (3-high)	10/9	480/208	8	47.8 x 12.8 x 33.5	577
KA1013600000010	PW9355 with 32-Battery with Transformer (3-high)	10/9	600/208	8	47.8 x 12.8 x 33.5	57
KA1511100000010	PW9355 with 32-Battery (2-high)	15/13.5	208/208	4	32.2 x 12.8 x 33.5	373
KA1512100000010	PW9355 with 64-Battery (3-high)	15/13.5	208/208	13	47.8 x 12.8 x 33.5	609
KA1511200000010	PW9355 with 32-Battery (2-high)	15/13.5	220/220 ²	4	32.2 x 12.8 x 33.5	373
KA1512200000010	PW9355 with 64-Battery (3-high)	15/13.5	220/220 ²	13	47.8 x 12.8 x 33.5	609
KA1513400000010	PW9355 with 32-Battery with Transformer (3-high)	15/13.5	480/208	4	47.8 x 12.8 x 33.5	577
KA1513600000010	PW9355 with 32-Battery with Transformer (3-high)	15/13.5	600/208	4	47.8 x 12.8 x 33.5	577

MODEL SELECTION TABLE - POWERWARE 9355 UPS (20 - 30 kVA)

Order Number¹			Description	Power Rating ² (kVA/kW)	Input & Output Voltages ⁴	Battery Backup⁵	Dimensions H x W x D (in)	Sytem Weight³ (lbs)
UPS Part (CTO) Number	1st Option Cabinet	2nd Option Cabinet						
KB2013100000010	-	-	PW9355 with internal Battery	20/18	208/208	18	66 x 20 x 34.1	1160
KB2013100000010	KBT001100000010*	-	PW9355 with internal Battery and Single Feed Option Cabinet	20/18	208/208	18	66 x 40 x 34.1	1695
KB2013100000010	KBT001100000010*	KBT002100000010	PW9355 with internal Battery and Dual Feed (2 Opt Cabs)	20/18	208/208	18	66 x 60 x 34.1	2230
KB2013200000010	-	-	PW9355 with internal Battery	20/18	220/2202	18	66 x 20 x 34.1	1160
KB2013100000010	KBT001200000010*	-	PW9355 with internal Battery and Single Feed Option Cabinet	20/18	480/208	18	66 x 40 x 34.1	1695
KB2013100000010	KBT001200000010*	KBT002200000010	PW9355 with internal Battery and Dual Feed (2 Opt Cabs)	20/18	480/208	18	66 x 60 x 34.1	2230
KB2013100000010	KBT001300000010*	-	PW9355 with internal Battery and Single Feed Option Cabinet	20/18	600/208	18	66 x 40 x 34.1	1695
KB2013100000010	KBT001300000010*	KBT002300000010	PW9355 with internal Battery and Dual Feed (2 Opt Cabs)	20/18	600/208	18	66 x 60 x 34.1	2230
KB2013100000010	KBT001200000010*	KBT003200000010	PW9355 with internal Battery and Single Feed (2 Opt Cabs)	20/18	480/480	18	66 x 60 x 34.1	2230
KB3013100000010	-	-	PW9355 with internal Battery	30/27	208/208	11	66 x 20 x 34.1	1160
KB3013100000010	KBT001100000010*	-	PW9355 with internal Battery and Single Feed Option Cabinet	30/27	208/208	11	66 x 40 x 34.1	1695
KB3013100000010	KBT001100000010*	KBT002100000010	PW9355 with internal Battery and Dual Feed (2 Opt Cabs)	30/27	208/208	11	66 x 60 x 34.1	2230
KB3013200000010	-	-	PW9355 with internal Battery	30/27	220/2202	11	66 x 20 x 34.1	1160
KB3013100000010	KBT001200000010*	-	PW9355 with internal Battery and Single Feed Option Cabinet	30/27	480/208	11	66 x 40 x 34.1	1695
KB3013100000010	KBT001200000010*	KBT002200000010	PW9355 with internal Battery and Dual Feed (2 Opt Cabs)	30/27	480/208	11	66 x 60 x 34.1	2230
KB3013100000010	KBT001300000010*	-	PW9355 with internal Battery and Single Feed Option Cabinet	30/27	600/208	11	66 x 40 x 34.1	1695
KB3013100000010	KBT001300000010*	KBT002300000010	PW9355 with internal Battery and Dual Feed (2 Opt Cabs)	30/27	600/208	11	66 x 60 x 34.1	2230
KB3013100000010	KBT001200000010*	KBT003200000010	PW9355 with internal Battery and Single Feed (2 Opt Cabs)	30/27	480/480	11	66 x 60 x 34.1	2230

^{1. 50/60} Hz auto-sensing.
2. 220V units are wye connected 220/127V input and 220/127V output, 3-phase, 4-wire plus ground.
3. Weight is installed weight. To determine shipping weight: for two-high models, add 47 pounds; for 8-15 kVA three-high models, add 50 pounds; and for 20 and 30 kVA three-high models, add 75 pounds.
4. An input neutral is required for all configurations unless the input isolation transformer is used.

^{5.} Internal battery, full load

 ^{1. 30}you n.z autu-sensing.
 2. 220V units are wye connected 220/127V input and 220/127V output, 3-phase, 4-wire plus ground.
 3. Weight is installed weight. To determine shipping weight, add 75 pounds.
 4. An input neutral is required for all configurations unless the input isolation transformer is used.
 5. Internal battery, full load.

ACCESSORIES


Order Number	Description			Dimensions H x W x D (in)	Unit Weight(lb)
Powerware Hot Sync					
124100020-001	Powerware 935	5 10/15 kVA Paralle	el Cabinet	36 x 20 x 5.7	66
24100026-001	Powerware 935	5 20/30 kVA Paralle	el Cabinet	48 x 20 x 5.7	75
Notes: Up to four Powerware 9355 U	PSs can be paralleled v	vith the Parallel Cabine	t. Each Powerware 9355 UPS must ha	ve a Powerware Hot Sync CAN Bridge Card in	stalled in the second X-Slot communication b
Extended Battery Module (EBM) or Cabinets	(EBC)			
103004192-5501	•	5 EBM 64 (2-high)		32.2 x 12.0 x 30.2	480
103004193-5501		5 EBM 96 (3-high)		47.8 x 12.0 x 30.2	710
103004868		5 20/30 kVA EBC-72	2	66 x 20 x 31	2060
103005183		5 20/30 kVA EBC-30		66 x 20 x 31	1100
		· · · · · · · · · · · · · · · · · · ·	8-15 kVA UPS for extended runtime.		
Seismic Mounting Kit					
103004194-5501	Seismic Kit Rat	ed Zone 4 III Test	ed, Performance rating	Fits both 2-	136
10000+13+ 3301			dard Vibration Test	& 3-high models	100
103004896	Seismic Kit, Rat	ed Zone 4, for 20 8	k 30 kVA		50
Maintenance Bypass Modu	ıle (MBM)				
124100020-001	Wall-mounted N	Naintenance Bypa:	ss Module* for Powerware 93	55 10/15 kVA 36 x 20 x 5.7	66
124100026-001	Wall-mounted N	Naintenance Bypa:	ss Module* for Powerware 93	55 20/30 kVA 48 x 20 x 5.7	75
* Also functions as parallel tie cabin	et				
Connectivity Options					
103002974-5501	ConnectUPS-X	Web/SNMP/xHub	Card		
05146288-5501	ConnectUPS-M	X SNMP/Modem C	Card (9155 only)		
103002510-5501	Modbus Card		·		
05146508-5501	USB Card				
05146447-5501	Multi-Server Ca	rd (9155 only)			
1018460	Relay Interface	Card (AS/400 Com	patible)		
103003055	Industrial Relay	Card			
103003637-5501	Environmental F	Probe (requires Co	nnectUPS Web/SNMP card)		
Spare Parts					
106711169	Powerware 9355	5 10-15 kVA Spare F	Parts Kit "A"		
106711170	Powerware 9355	20-30 kVA Spare F	Parts Kit "A"		
Upgrades					
103004657	Powerware 935	5 10 kVA to Powery	ware 9355 15 kV∆		
103005160		5 20 kVA to Powerw			
Power Distribution Module					
Optional Receptacle Panels	Breaker	Voltage	Phase		
(1) L15-30R	30A	208V	3		
1) L21-20R	20A	208/120V	3		
1) L21-30R	30A	208/120V	<u>3</u>		
2) 5-15R	15A	120V	<u> </u>		
2) 5-20R	20A	120V	1		
2) 6-15R	15A	208V	2		
2) 6-20R	20A	208V	2		
2) L5-15R	15A	120V	1		
1) L5-20R1	20A	120V	1		
1) L5-30R ¹	30A	120V	1		
2) L6-15R	15A	208V	2		
1) L6-20R1	20A	208V	2		
(1) L6-30R ¹	30A	208V	2		
(1) L14-20R¹	20A	120/208V	2		
(1) L14-30R ¹	30A	120/208V	2		
(2) IEC 320 C13 (120V)	20A	120V	1		
(2) IEC 320 C19 (120V)	20A	120V	1		

Note: Maximum of four panels per PDM (Powerware 9355). Output receptacle panels not available on 20 and 30 kVA 9355.

Blank panel

9355 UPS SERVICE CHART

Features	Powertrust Service	Powertrust Value Service
	Plan 9355	Plan 9355
Contract Features		
24x7 Corrective Maintenace	Yes	No (5x8)
Standard 8 -hour Responce	Yes	No
Optional 4-hour Response	Optional	No
Optional 2-hour Response	Optional	No
Preventive		
24x7 UPS Preventive Maintenance Site Vist	Optional	Optional
5x8 UPS Preventive Maintenance Site Vist	1x per year	1x per year
24x7 Battery Preventive Maintenance Site Vist	Optional	Optional
5x8 Battery Preventive Maintenance Site Vist	1x per year	Optional
Remote Monitoring		
eNotify Remote Monitoring and Diagnostic Service (Web/SNMP & e-mail)	Yes	Yes
Advance Response Remote Monitoring Service (modem)	No	No
Monthly Monitoring Summary Report	Yes	Yes
Web access to account and service site history information	Yes	Yes
Contact Features		
24x7 Customer Reliability Center triage dispatch and monitoring	Yes	Yes
24x7 Technical Support access	Yes	Yes
Service Priority status	Yes	Yes
Annual Power Protective Audit	Yes	No
Discounted apare part kits and upgrades	15%	0%
Discounted Time and Material serves	0%	0%

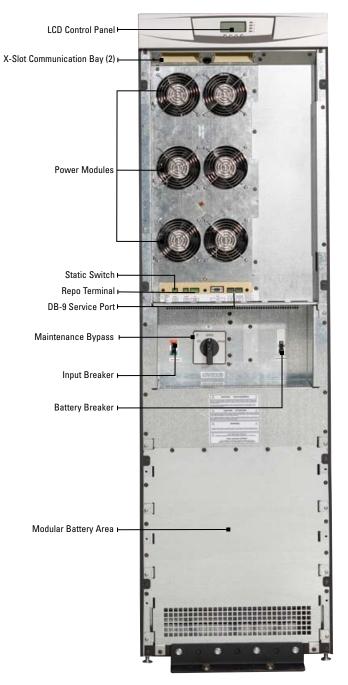


Front view of 3-high module with cover off

TECHNICAL SPECIFICATIONS FOR 10 AND 15 KVA

TECHNICAL SPECIFIC	CATIONS FOR 10 AND 15 KVA
Power	
Ratings (kVA/Watts)	10 and 15 kVA at 0.9 power factor
Topology	True double-conversion online UPS
Electrical Input	
Nominal Input Voltage	208V/120V or 220V/127V three phase
Input Voltage Range	-15%, +10% from nominal at 100% load without depleting battery
Operating Frequency	50/60 Hz (45 to 65 Hz)
Input Power Factor	P.F >0.99 typical, >0.96 frequency converter
Input Current Distortion	5% THD
Electrical Output	
Nominal Output Voltage	208/120, 220/127 Vac
Output Voltage Regulation	±1% Static; ±5% dynamic at 100% resistive load change, <1 ms response time
Efficiency	91% typical
Battery	
Battery Type	9Ah, sealed, lead-acid, maintenance-free
Battery Runtime	See Battery Runtime Chart
Battery Replacement	Field-replaceable
Charger	Default is 3.4A per battery string. Charger current is configurable from 0.5A to 25A per string with an overall maximum of 34A (limited by input current)
Start-On-Battery	Allows start of UPS without utility input
General	
Diagnostics	Full system self-test at startup
UPS Bypass	Automatic on overload or UPS failure
Parallel for Redundancy and Capacity	Yes, using Powerware Hot Sync technology
Dimensions and Weights	See Model Selection Table
Overload (Normal Operation)	150% for 5 sec / 125% for 1 min (online), 110% for 10 min
Communications	
LCD Display	Graphical LCD with blue backlight
LEDs	(4) LEDs for notice and alarm
Audible Alarms	Yes
Communication Ports	(1) RS-232, (1) relay contact, (1) REPO, (2) environmental input
Communication Slot	(2) X-Slot communication bays
Power Management	Bundled Software Suite CD Software
Environmental	
Operating Temperature	10°C to +40°C, +45°C with 7.5% derating; Batteries recommended max. +25°C
Storage Temperature	-15°C to +25°C
Relative Humidity	0–95%, non-condensing
Audible Noise	Audible Noise: < 56 dBA at 1 meter (noise less room) typical
Altitude	< 3000m
Certifications	
Safety Certifications	IEC 62040-1-1, IEC 60950, EN 62040-1-1, UL 1778
EMC Compliance	EN 50091-2 Class A
Quality	ISO 9001: 2000 and ISO 14001:1996
Markings	UL, cUL
1. Due to continuous product impro	ovements, program specifications are subject to change without notice.

^{1.} Due to continuous product improvements, program specifications are subject to change without notice.



9355 20/30 kVA UPS

TECHNICAL SPECIFICATIONS FOR 20 AND 30 KVA

Power	
Ratings (kVA/Watts)	20 kVA/18 kW and 30 kVA/27 kW 0.9 power factor
Electrical Input	
Nominal Input Voltage	208V/120V, 220V/127V+10, -15% 480V/277V, 600V (480+600 with transformer)
Operating Frequency	50/60 Hz (45 to 65 Hz)
Input Power Factor	0.99 typical
Input Current Distortion	<5% THD
Electrical Output	
Nominal Output Voltage	208/120, 220/120 Vac 480/227 with Output Transformer
Output Voltage Regulation	±1% Static; ±4% dynamic with 100% step load recovery within 1 ms response time
Efficiency	91% typical
Battery	
Battery Type	9Ah, sealed, lead-acid, maintenance-free
Battery Runtime	See Battery Runtime Chart
Battery Replacement	Field-replaceable
Charger	Default is 8A
Start-On-Battery	Allows start of UPS without utility input
General	
Diagnostics	Full system self-test at startup
JPS Bypass	Automatic on overload or UPS failure
Parallel for Redundancy and Capacity	Yes, using Powerware Hot Sync technology
Dimensions and Weights	See Model Selection Table
Overload	150% for 5 sec / 125% for 1 min (online), 110% for 10 min
Communications	
LCD Display	Graphical LCD with blue backlight
LEDs	(4) LEDs for notice and alarm
Audible Alarms	Yes
Communication Ports	(1) RS-232, (1) relay contact, (1) REPO, (2) environmental input
Communication Slot	(2) X-Slot communication bays
Power Management	Bundled Software Suite CD Software
Environmental	
Operating Temperature	10°C to +40°C, +45°C with 7.5% derating; Batteries recommended max. +25°C
Storage Temperature	-15°C to +25°C
Relative Humidity	0-95%, non-condensing
Audible Noise	Audible Noise: < 58 dBA at 1 meter depending on load
Altitude	< 3000m
Certifications	
Safety Certifications	IEC 62040-1-1, IEC 60950, EN 62040-1-1, UL 1778 NOM-0190SCP8-1993
EMC Compliance	EN 50091-2 Class A
Quality	ISO 9001: 2000 and ISO 14001:1996
Markings	UL, cUL, NOM-NYCE

^{1.} Due to continuous product improvements, program specifications are subject to change without notice.

UNITED STATES 8609 Six Forks Road Raleigh, NC 27615 U.S.A. Toll Free: 1.800.356.5794 or 919.872.3020

www.powerware.com

CANADA Ontario: 416.798.0112 Toll free: 1.800.461.9166

LATIN AMERICA Argentina: 54.11.4343.6323 Brazil: 55.11.3616.8500 México: 52.55.5488.5252 EUROPE/MIDDLE EAST/AFRICA Denmark: 45.3686.7910 Finland: 358.94.52.661 France: 33.1.6012.7400 Germany: 49.7841.666.0 Italy: 39.02.66.04.05.40 Norway: 47.23.03.65.50 Sweden: 46.8.598.940.00 United Kingdom: 44.1753.608.700 ASIA PACIFIC Australia/NZ: 61.2.9693.9366 China: 86.21.6361.5599 HK/Korea/Taiwan: 852.2745.6682 India: 91.11.2649.9414 to 18 Singapore/SEA: 65.6829.8888

Powerware, ABM, ConnectUPS, LanSafe, PowerVision, Powerware Hot Sync, and X-Slot are trade names, trademarks, and/or service marks of Eaton Corporation. All other trademarks are property of their respective owners.

© 2006 Eaton Corporation All Rights Reserved Printed in USA 9355FXA August 2006



Powerware